

# **Advanced Test Equipment Rentals** www.atecorp.com 800-404-ATEC (2832)

**QUALISTAR** Display your network analysis... all in picture format!

OBSERVE, DIAGNOSE, MONITOR...

C.A 8332 C.A 8334

**Three Phase Power Quality Analysers** 



- Ready-to-use measurements in a glance
- Structured use for accurate and effective operations
- Very simple connections; easily accessed keys
- An instrument "built for the field" (straps, around-the-neck holder)
- Measurements made in compliance with EN 50160



Designed for Electrical Energy departments and Maintenance services in industrial and administrative buildings, the Qualistar C.A 8332 and C.A 8334 give an instantaneous image of the main characteristics of the quality of your electrical network. These instruments also provide numerous calculated values and processing functions in compliance with standards in use (EN 50160, IEC 61000-4-15, IEC 61000-4-30, IEC 61000-4-7).

### Principal parameters measured:

- TRMS AC+DC voltage: single voltage up to 480 V; phase-phase voltage up to 600 V.
- TRMS AC, AC+DC current up to 3000 A (according to sensors used).
- Peak voltage and current.
- Frequency from 40 to 70 Hz.
- Active, reactive and apparent power per phase and their aggregate.
- Active, reactive, consumed and produced energy.
- Harmonics for voltage, current, or power up to the 50<sup>th</sup> order.

### Additional functions:

- Graphic data processing.
- Alarms, transients.
- Recording, dating and characteristics of disturbances (swells, dips and interruptions, etc.)
- Data storage.
- Immediate screen printout to printer.
- Screen storage.

Pop-up menu functions; the active function stays yellow.

Optical link communication.

## Principal values computed:

- Neutral current.
- Crest factors for current and voltage.
- K factors for current (transformer application).
- Power factor, displacement factor and tangent.
- Short-term voltage flicker.
- Voltage and current unbalance.
- Total harmonic distortion.
- Average, min and max values of any computed value.

**Date and Hour** Display mode **Battery status** Horizontal cursor 49.99Hz 17/04/01 09:54 ① 361.0 v ② 354.2 v ③ 355.5 v 530 V **3U** 3V 3A Λ L1 L2 -530 <t= 5.0ms U1= +523 U2= -265 U3= -258 RMS THD CF Vertical cursor for selecting phases

Regardless of the screen, the synergy between the display and the keyboard is very efficient.

Along with its high-performance measurements, the Qualistar is ergonomic and offers a user-friendly operating mode.

# A keyboard divided into easily identifiable zones

The keys, which are clearly identifiable by their shapes, positioning and pictogram, make mastering the instrument's functions rapid and easy.




# Very structured display modes for 3 distinct stages

### "Observation" stage:



Waveform Mode

In this mode, three types of representations are possible: graphic, table, vectoral. RMS measurements in U and I. PEAK, MIN, MAX, AVG, KF, Pst, CF, phase shift, unbalance measurements



### "Diagnosis" stage:

# | 17/04/01 | 10.55 | 100x | 10.55 | 100x | 10.55 | 100x | 1

€0.120

3,450

3.796

PF. @ O B

### Harmonics Mode

Global THD and phase by phase in U, I, V, VA in %, RMS value and harmonics phase shift.
Only the C.A 8334 model offers the

harmonics function in VA and the expert mode. This mode provides an analysis of harmonics influence on neutral heating or rotating machines.

### W Power / Energy Mode

This mode displays all of the values relative to the power and energy. The Start and Stop keys activate and deactivate the aggregate of energies.

Measurements for:

W, Var, VA Wh, Warh, VAh PF, DPF or cos φ and tan φ



# **OPERATING SOFTWARE**

Configuring instrument via software: setup, recording and alarms modes.

Recorded and alarm data processing.

Graphic representation of data in Windows<sup>™</sup> environment.

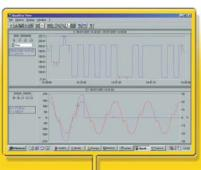
Data analysis in compliance with EN 50160 standard.

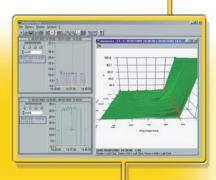
Screen printout and transient transfers in BMP format.

3D representation of harmonics.

Data to spreadsheet transfer (Excel).







### Input characteristics

Voltages: phase-phase: 600 V TRMS phase-neutral: 480 V TRMS according to sensors MN clamp: 2 A... 240 A

C clamp: 3 A... 1 200 A
AmpFLEX: 10 A... 3 000 A
PAC: 10 A... 1 000 A AC
10 A... 1 400 A DC
Adapter unit casing for external CT

### **Functional characteristics**

Functions	C.A 8332	C.A 8334
Display	color LCD 320 x 240	color LCD 320 x 240
Memory	2 Mbytes	4 Mbytes
Battery	1800 mAh	3800 mAh
Harmonics	Yes	Yes + expert mode
Recording	Yes (limited)	Yes
Alarms	Yes	Yes
Transients	No	Yes
Mains	AC+DC	AC+DC
Digital link	RS 232	RS 232

### **General characteristics**

Power supply: Mains: 110 V and 230 V

NiMH (9.6 V) rechargeable battery

Autonomy: 10 hours
Temperature for use: 0 ... 50 C
Storage temperature: - 40 ... 70 C

Standards: EN IEC 61010, 600 V cat. III, pollution 2 Double insulation for inputs and outputs

Dimensions (L x W x H): 180 x 55 x 240 Weight: 1.5 kg with battery

Frequency range: 40 - 70 Hz
Voltage accuracy: 0.5 %

Sampling frequency: 12.8 kHz / channel at 50 Hz

Frequency: 0.01 Hz

THD (total harmonic distortion): 1 % L 2 pts

Energy: 1 % L



With the around-the-neck holder, making measurements is easy: operating the instrument and reading the displays at the same time.

### "Monitoring" stage:



### △ Alarms Mode

The alarms are defined during the instrument's configuration. The alarm mode displays all threshold events which occur during the measurement period.

□ 25/07/01 18:27 1D~

Automatic time and date recording of the alarm, the maximum corresponding value, and the duration of

### Recording Mode

All desired parameters are saved with their visual graphics during a recording. Note that a bargraph located at the top of the window gives the total recording period, programmable recording period

# CONFIGURATION : CONFIG :27/07/01 17:49 :TEST

17/04/01 14:38 1000 vrms ① 204.7 v ② 203.4 v ③ 204.0 v <5000 × 0 00

17/02
LI Vthd 23.1%
LI Vthd 34.3%
LI Vthd 35.0%
LI Vthd 35.0%
LI Arms 1A
LI Arms 0A
LI Arms 0A
LI Arms 0A
LI Vthd 35.1%
LI Vthd 35.1%

C (b)



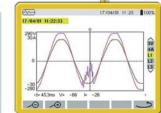
### Transient Mode

and storing rate.

The transient mode captures changes of the voltage and current with triggers on thresholds. Representation over 4 periods of the captured event at 256 counts / period, also available with zoom.



□ 25/07/01 17:35 D~ 22 22 22 



MN clamp

C clamp

AmnEl EX

PAC clamp

Adapter

22/06/25 10:26 100%

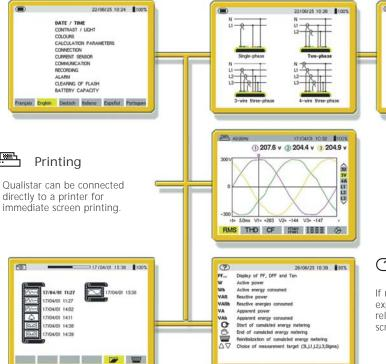
1000A


### **Direct function keys:**



### Configuration

The simplicity of the instrument's set-up is enhanced by the use of graphic representations: type of clamp, connection, color of phases, parameters to record





Press this key to make a copy of the screen. Storing the viewed screen is automatic with date and time recording. Up to 12 screen recordings (C.A 8334).

## ? Help

a.

If needed, the help key explains functions in relation to the viewed screen in simple terms.

SHOULDER BAG FOR CABLE N 6 \* F = French version: User's manual in French – L1 / red, L2 / green, L3 / yellow, N / blue

SET OF 3 PAC 93-F\* CLAMPS

5A CA833X-F\* ADAPTER UNIT

\*\* Int. = International version: User's manual in English - L1 / red, L2 / blue, L3 / black, N / white



P01120076:

P01101959:

P01298051:

### YOUR DISTRIBUTOR

P01120077:

P01298055:

P01101959A:

SET OF 3 PAC 93-Int\*\* CLAMPS

5A CA833X-Int\*\* ADAPTER UNIT

SHOULDER BAG FOR INSTRUMENT N 21

### TEST & MEASUREMENT DIVISION

### **FRANCE**

190, rue Championnet 75876 PARIS Cedex 18 Tel: +33 1 44 85 44 86 Fax: +33 1 46 27 95 59 e-mail: export@chauvin-arnoux.fr www.chauvin-arnoux.fr

### UNITED KINGDOM

Waldeck House - Waldeck Road MAIDENHEAD SL6 8BR Tel: 01628 788 888 Fax: 01628 628 099 e-mail: info@chauvin-arnoux.co.uk www.chauvin-arnoux.co.uk

