

Advanced Test Equipment Corp. www.atecorp.com 800-404-ATEC (2832)

360LMX & 360LMXT

1Ø, 2Ø or 3ø – Linear AC Power Source

$1 \phi \rightarrow 0-338 V_{L-N}$ $2 \phi \rightarrow 0-600 V_{L-L}$ $3 \phi \rightarrow 0-338 V_{L-N} / 0-585 V_{L-L}$

Standard Features:

- Advanced Linear Amplifiers Provide Very Low Voltage Distortion, no Switching Noise, Fast Voltage and Current Slew Rates, Exceptionally Low Output Impedance and High Peak Current Capability
- Single, split or three phase selectable
 output from front panel or bus
 command
- 15 to 5,000 Hz. Full Power Bandwidth Operation – 5Hz to 50KHz small signal bandwidth, 3dB at 10% of full voltage
- Precision Voltage Programming

 0.05% with Continuous Self-Calibration (CSC) engaged
- True-RMS Metering of Volts, Amps, and Power
- Color touch screen front panel operation
- LAN (LXI), USB, GPIB and RS-232
 Interfaces
- Arbitrary Waveforms
- Transients for Static and Dynamic Test Applications
- Programmable Output Impedance
- Harmonic Analysis and Waveform
 Synthesis
- PPSC Manager Windows 10 Software
- Embedded Web server
- Multi Unit Paralleling Option





Model 360LMX

6000 VA 15-5,000 Hz

As the highest power member of Pacific Power's LMX-Series family of high performance Linears, the 360LMX offers the same low output voltage noise and distortion, ease of installation, and high AC waveform fidelity as found in all of Pacific Power's Linear AC Power Sources. Control and operational features provide a high degree of versatility and ease of use for applications ranging from simple, manually controlled frequency conversion to harmonic testing and sophisticated programmable transient simulation.

ACTEST POWER

All 360LMX models are equipped with a powerful micro-controller with the ability to operate as a fully integrated test system. This enables a variety of power conditions and transients to be applied to the device under test while metering and analyzing all output performance parameters. For higher power requirements, refer to the complete LMX series catalog.

FREQUENCY/ VOLTAGE CONVERSION

The 360LMX is an excellent source of stable AC Voltage over the frequency range of 15 to 5,000 Hz. The output frequency is quartz-crystal stabilized. Output voltages up to 135VL-N in single phase mode and up to 270VL-L in split phase mode are available on the 360LMX model and up to 600VL-L in split phase mode or 585VL-L in three phase mode on the 360LMXT model.

PHASE CONVERSION

With the ability to provide two or three phase output, the 360LMX is a good choice to convert one-phase line voltage into precisely controlled split (two-phase) or three phase output power.



360LMX Models Output Ratings

			Output Voltage Max ³ (I-n/I-I)				Output Current⁴ (A _{rms})			
				Transformer				Transformer		
MODEL	Rated Power (VA) ¹	Output Form ²	Direct	Ratio 1.5:1	Ratio 2.0:1	Ratio 2.5:1	Direct	Ratio 1.5:1	Ratio 2.0:1	Ratio 2.5:1
360LMX	6000	1/2 3	0-135/270 0-135/234	n/a	n/a	n/a	48/16 16/ø	n/a	n/a	n/a
360LMXT	6000	1/2 3	0-135/270 0-135/234	0-202/404 0-202/350	0-270/540 0-270/468	0-338/600 0-338/585	48/16 16/ø	32/10.7 10.7/ø	24/8 8/ø	19.2/6.4 6.4/ø

Notes:

1. Rated output power is based on a combination of output voltage, current and load power factor. Values stated represent the rated capabilities of a given model. Consult factory for assistance in determining specific unit capabilities as they might apply to your application.

2. Output Form: Unit is operable as single phase with dual range capability or three phase. Output voltage ranges and 10/20 or 30 conversions are selected by front panel or bus command.

3. Output voltage ranges listed are for standard units. VMAX is achievable with nominal input voltage at full load.

4. Current ratings at 125 V_{RMS} output. Current may vary with power factor.





AEROSPACE

R&D M



MANUFACTURING

CUSTOM

FREQUENCY CONVERSION



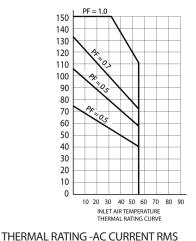
360LMX & 360LMXT

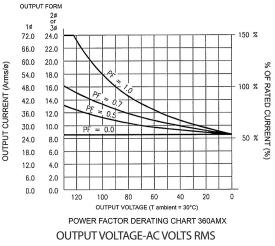
LMX Power Source Specifications (PF = 1.0, V_{aut} > 25% F.S.) **Ripple & Noise Output Frequency Line Regulation** Load Regulation¹ **Output Distortion Response Time** Full Power 5 µsec typ. For **Direct Coupled Ranges:** 0.1% THD_{AVG} 45 to 1,000 Hz 15-5,000 Hz Direct Coupled 0.1% max for a step load change. 0.25% 15 to 2,000 Hz. < 50 mVrms 45-5,000 Hz Transformer ±10% line change Small signal bandwidth = 5 0.25% THD_{AVG} 15 to 5,000 Hz 0.50% 2,000 to 5,000 Hz. Hz to 50 KHz Coupled

Note 1: Improves to less than 0.05% with external sense and CSC mode enabled. For transformer coupled voltage ranges, load regulation by step-up ratio is: 1.5:1 - 2%, 2.0:1 - 4%, 2.5:1 - 5%. Improves to < 0.1% with external sense and CSC mode enabled.

Thermal and Load Power Factor Rating Curves

Rated Continuous Load Current as a Function of Ambient Temperature and Power Factor and Output Voltage at Nominal Input Line.






Short term overloads to 150% of rated current are permitted. Operating time before thermal shutdown or circuit breaker trip varies from seconds to several minutes depending upon line and temperature conditions.

AC Input Power Requirements (47-63 Hz)

Input Voltage:	208 Vac 3ø∆ ± 10%	220 Vac 3ø∆ ± 10%	230 Vac 3ø∆±10%	380 Vac 3ø∆±10%	400 Vac 3ø∆±10%	480 Vac 3ø∆ Opt.
AC Input Current:	29 Arms	27 Arms	26 Arms	16 Arms	15 Arms	14 Arms
Recommended Input Service:	40 A	40 A	40 A	20 A	20 A	20 A

Note; Other AC input voltage settings available are 240Vac 3ø Delta and 416Vac 3ø

Chassis Dimensions and Weights



Model	Lbs / Kg		
360LMX	195 / 88.6		
360LMXT	320/145.4		

23"/584 mm

The 360LMX AC power source can be paralleled to create higher power systems. When equipped with the Parallel Bus (-PB) option, up to five units can be paralleled.

Ordering Information

Model	T Option Ratio	AC Input Voltage	Options
360LMX	n/a	Specify: 208, 220, 230,	PPSC Test Manager SW License
360LMXT	1.5:1 or 2.0:1 or 2.5:1	240, 380, 400, 416 or 480	Avionics or IEC Test Sequences

Order Example:

360LMXT, T= 2.0:1, V_{IN}: 380VAC

- 6000VA, 3-Phase, AC Power Source with optional transformer
- 2.0:1 Transformer Ratio
- 380VAC, 3 Phase Input Voltage

Export Version:

Three phase LMX Models intended for export outside of the USA must be ordered with the letter "E" (Export) post-fix. 360LMXT-E



2802 Kelvin Avenue, Suite 100 Irvine, CA 92614 USA Phone: +1 949.251.1800 Fax: +1 949.756.0756 Toll Free: 800.854.2433 E-mail: sales@pacificpower.com Web: www.pacificpower.com

© 2020 Pacific Power Source, Inc. Subject to change without notice. DS360LMX 0223