

Advanced Test Equipment Corp. www.atecorp.com 800-404-ATEC (2832)





FORM MEASUREMENT

• Registered design in Japan, China, and the European Union. Design registration pending in the United States of America.

PORTABLE SURFACE ROUGHNESS TESTER SURFTEST SJ-210 SERIES

This is it! A small, lightweight, and extremely easy to use surface roughness measurement instrument that lets you view surface roughness waveforms right on the color LCD screen.



Bulletin No. 2194(2)

The Surftest SJ-210 is a user-friendly surface roughness measurement instrument designed as a handheld tool that can be carried with you and used on-site.

Easy to use A4-inch color graphic LCD with backlight The color LCD provides excellent readability and an intuitive display that's easy to navigate. The LCD also includes a backlight for improved visibility in dark environments. Simple key layout The Surftest SJ-210 can be operated easily using the keys on the front of the unit and under the sliding cover. Highly functional Advanced data storage capabilities Up to 10 measurement conditions and one measured profile can be stored in the internal memory.

Optional memory card

An optional memory card can be used as an extended memory to store large quantities of measured profiles and conditions.

Password protection

Access to each feature can be password-protected, which prevents unintended operations and allows you to protect your settings.

Multilingual support

The display interface supports 16 languages, which can be freely switched.

Stylus alarm (patent pending in Japan)

An alarm warns you when the cumulative measurement distance exceeds a preset limit.

Extensive analysis and display features

Complies with many industry standards

The Surftest SJ-210 complies with the following standards: JIS (JIS-B0601-2001, JIS-B0601-1994, JIS B0601-1982), VDA, ISO-1997, and ANSI.

Displays assessed profiles and graphical data

In addition to calculation results, the Surftest SJ-210 can display sectional calculation results and assessed profiles, load curves, and amplitude distribution curves.



Main menu Cal. Meas. Meas. Condition Meas. data Parameters Set Environ. Screen Change POWER STARY PAGE Blue Red Esc Cude Cude Conde C

Mitutoyo

2000/11/19

Color graphic LCD

Intuitive display that's clear, sharp, and legible.

Large, 2.4-inch LCD

The large LCD provides excellent readability.

Backlight

The backlight improves visibility in dark environments.

Operation keys

- •The keys on the front of the unit and under the sliding cover are clearly labeled and easy to use.
- •The user-friendly screen layout and arrow keys provide intuitive operability.
- Displayed settings can be changed easily by using the left and right arrow keys. (Patent pending in Japan.)
- Infrequently used keys are hidden under the sliding cover to prevent unintended operations.

Drive unit

The drive unit can be separated from the display unit by using a cable, allowing more flexible measurement. The driver can be separated and reattached in one simple step.



There are many different kinds of drive units and detectors available.



Battery

The battery charges in one quarter the time of previous Mitutoyo products.

Applicable standards

In addition to JIS and ISO, the Surftest SJ-210 also complies with ANSI and VDA standards.

1/03/09	89	
Meas. Co	ondit	ion
Stand	iard	
JIS19	382	
JIS19	394	
JIS20	001	
IS019	397	
ANS	1	
VD/	4	
	Meas. Co Stand JIS19 JIS19 JIS20 IS019 ANS	Meas. Condit Standard JIS1982 JIS1994 JIS2001 IS01997 ANSI VDA

Multilingual support

The display interface supports 16 languages.

J151894
J \$2001
IS01997
ANST
VDA
support
2010/03/09 845 (1) (111
🖙 Set Environ.
@SelectLanguage
日本語

English Deutsch Français Italiano Español

High-speed USB communication

Data can be transferred to and from a computer via the high-speed USB interface.



Memory card support

The memory card slot lets you store large amounts of data onto a memory card.



Many features in a compact body

Extensive display features that assist measurement

 The highly visible 2.4-inch color graphic LCD with backlight lets you see the screen easily even in dark environments.



 Pass/fail results are displayed in color.

d	2009/12/2	10	SIG (1 - CE
	ISO1997	0.5 mm/s	λο 0.8	x5
	Ra	3.	719	<u>ок</u> µт
	Rq	4.	558	οNG μm
	Rz	21.3	259	ок µm
	Rp	10.	022	-ΩG μm

Advanced data storage capabilities

- Up to 10 measurement conditions can be stored in the internal memory. Conditions can be quickly read according to the workpiece.
- An optional memory card can be used as an extended memory to store large quantities of measured profiles and conditions. *See page 10 for details about the memory card.

Storage Capacity

Data type	Internal memory	Memory Card (option)	
Measured profiles	1	10000	Delete
Calculation result	10	10000	
Measurement condition	10	500	CER


- Many interface options:
 A USB interface is equipped as standard.
- •The Surftest SJ-210 also provides an RS-232C output, Digimatic output, printer output, and footswitch input.



Advanced features

- The multilingual display interface supports 16 languages, which can be freely switched.
- Access to features can be password-protected.
- A quick-charge, long-life battery is provided.

 Assessed profiles, load curves, and amplitude distribution curves can be displayed in addition to calculation results. Assessed profiles can also be zoomed up and down.



- The display mode can be freely switched between portrait and landscape.
- Calculation results are displayed in large characters.

2009/12/2	4	876 (سه ۵
ISO1997	0.5 mm/s	λο 0.8	x5
Ra	3.	719	μm
Rq	4.	558	μm
Rz	21.	259	μm
Ro	10.	022	



Stylus alarm function

An alarm warns you when the cumulative measurement distance exceeds a preset limit. This feature can be used to prevent problems that would be caused by worn out styli.Any value can be specified as the limit. (Patent pending in Japan)

cunuta. Dis	st.
	0.1 m
Threshold	
	10.0 <i>m</i>
ClearDis	Thresh
2009/12/24	88 E (III
ISO1997	0.5 mm/s
λο 0.8	x6

Stylus Alarm

Cumula Diet

Easy setting

Displayed settings can be easily changed by pressing the left and right arrow keys under the sliding cover. For example, these keys can be used to switch the cutoff value (λc) and the number of sampling lengths (N) on the measurement screen. (Patent pending in Japan)



(Example of the measurement screen)

Setting parameters and recalculating results

The required parameters can be selected from the screen. The sub-menu also lets you specify detailed settings such as the tolerance. After completing measurement, the parameters can be changed and calculation can be executed again* using the new parameters. *May not be possible, depending on

the measurement conditions.

2010/	03/08	910 🖸 💷	
Ø	Paran	ieters	
Standard IS01997			
Pro	file	R	
Ra	Rq	Rz	
Rp	Rv	Rsk	
Rku	Rc	RSm	
R∆q	Rmr	Rmr(c)	
Rðc	Rt	Rz1max	
Rk	Rpk	Rvk	
Re-Calc. Submenu			

Detector / Drive Units

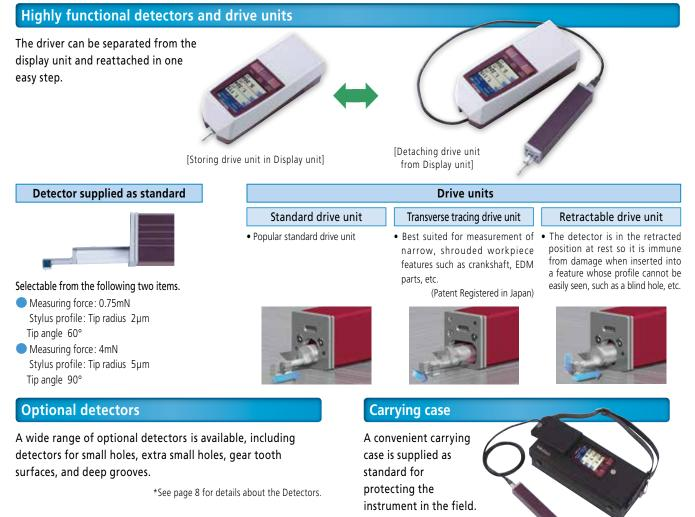
Battery-powered portability scores when making surface roughness measurements on the shop floor.

Capable of performing measurements in any orientation, including vertical and upside-down. Optional accessories, such as a height gage adapter, allow measurements to be performed efficiently in various situations and setups.

*Refer to pages 8 to 11 for details of the optional accessories available.



A wide variation in system setup is possible with the detector + drive unit + display unit combination.



Specifications

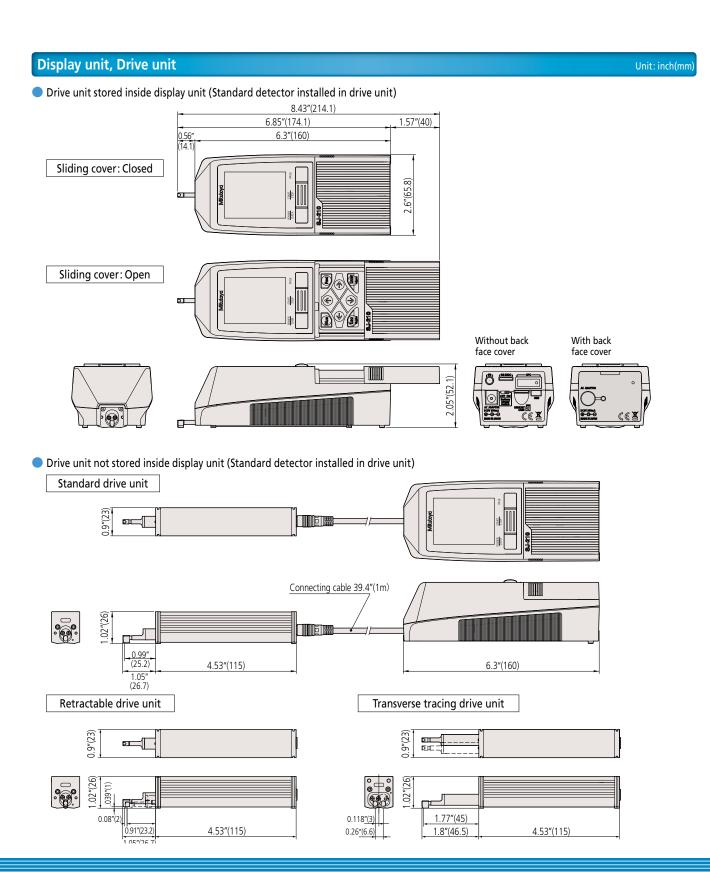
Type of de	etector	Standard di	ive unit type	Retractable drive unit type	Transverse tracing drive unit type	
Model No		SJ-210	SJ-210	SJ-210	SJ-210	
Ouder No.	in the form	(0.75mN type)	(4mN type)	(4mN type)	(4mN type)	
Order No.		178-561-01A	178-561-02A	178-563-02A	178-565-02A	
Measuring	X axis			7.5mm) Jin (-7900µin~+6300µin) / 360µm (-200µm -	.22" (5.6mm)	
range	Z axis Range (Detector) Range / Resolution	14170uin				
Measuring s	(,	14170µm	14170µin /.8µin (360µm / 0.02µm), 4000µin / .2µin (100µm / 0.006µm), 1000µin /.08µin (25µm / 0.002µm) Measuring: 0.01, 0.02, 0.03 in/s (0.25mm/s, 0.5mm/s, 0.75mm/s) Returning: 1mm/s			
	force / Stylus tip		J .	type: 0.75mN / 2µmR 60°, 4mN type: 4mN	2	
Skid force			0.731111	Less than 400mN	7 Spillik 90	
Applicable s	tandards			JIS '82 / JIS '94 / JIS '01 / ISO '97 / ANSI / VE	20	
Applicable s Assessed pr				e / Roughness profile / DF profile / Roughn		
Assessed pr	Unies	Ra Rc Ry Rz Ro P		Rsk, Rku, RPc, Rsm, Rmax, Rz1max, S, HS		
Evaluation p			δ c, Rk, Rpk, Rvk, Mr	1, Mr2, A1, A2, Vo, Rpm, tp, Htp, R, Rx, A	AR, Possible Customize	
Analysis gra	phs		В	earing area curve / Amplitude distribution c	urve	
Filters	2			Gaussian, 2CR75, PC75		
Cut off leng	th <u>λc</u>		0.	003, 0.01, 0.03, 0.1" (0.08 , 0.25 , 0.8 , 2.5	omm)	
	λ S			100, 300µin (2.5 , 8µm) or none		
Sampling ler	ngth		0	.003, 0.01, 0.03, .1 " (0.08 , 0.25 , 0.8 , 2.5		
Number of S	Sampling lengths (×n)	Arbitrary 0.01, 63" / 0001" interval) [/0.3, 16.0mm; 0.01mm interval)] Arbitrary .0118 ~ .22"(.000			x1, x2, x3, x4, x5, x6, x7, x8, x9, x10, Arbitrary .0118 ~ .22"(.0001" Interval) [(0.3 ~ 5.6mm: 0.01mm Interval)]	
LCD dimens	ions			1.45 x 1.93" (36.7×48.9 mm)	1	
Display lang	uages	Japanese, English, German, French, Italian, Spanish, Portuguese, Korean, Traditional Chinese, Simplified Chinese, Czech, Polish, Hungarian, Turkish, Swedish, Dutch				
Calculation	result display	Vertical display: 1 parameter / 3 parameter / trace to measurements Horizontal display: 1 parameter / 4 parameter / trace to measurements (Horizontal display is invertable)				
Printing fun	ction *1	Measurement conditions / Calculation results / Calculation results for each sampling length /				
(Dedicated p	rinter is required separately.)	Assessed profile / Bearing area curve / Amplitude distribution curve / Environment setting information				
External I/C)		USB I/F, Dig	gimatic Output, Printer Output, RS-232C 1/	/F, Foot SW I/F	
	Customization	Desired parameters can be selected for calculation and display				
	GO/NG judgment *2			By max value / 16% / Standard deviation	1	
	Storage of measurement condition			Save the conditions at power OFF		
Functions	Storage	Internal memory: Measurement condition (10sets), Measured profile (1set) Memory card (Option): 500 measurement conditions, 10000 measured profiles, 500 display images Text file (Measurement conditions / Measured profile / Assessed profile / Bearing area curve / Amplitude distribution curve)			Assessed profile /	
	Calibration	Saves last inputt	ed nominal value of s	pecimen / Average calibration with multipl	e measurement (Max.5 times) is available	
Power-savin	g function			Auto-sleep off function (10-600sec) *3		
Power supp	ly	*Cha	rging time: about 4 hou	attery (rechargeable Ni-MH battery) and A(urs (may vary due to ambient temperature) asurements (differs slightly due to use condition		
<i>c</i> : <i>u</i> · · · -	Display unit			2.05 x 2.6" x 6.3" (52.1×65.8×160mm)		
Size (W×D×	H) Drive unit			4.5 x .9 x 1.02" (115×23×26mm)		
Mass		About 1.1lbs (5009) (Display unit + Drive unit + Standard detector)			lard detector)	
Standard ac	cessories		178-602 Roughness 12BAK699 12BAK700 C 12BAK820 Protecti AC A Operatio Quick refere	nnecting cable ^{*4} specimen (Ra 3.00µm) Carrying case alibration stage ive sheets for display dapter n manual ence manual ranty	12BAA303 Connecting cable *4 178-606 Roughness specimen (Ra 1.00µm) 12AAE643 Point-contact adapter 12AAE644 V-type adapter 12BAK699 Carrying case 12BAK700 Calibration stage 12BAK820 Protective sheets for display AC Adapter, Operation manual Quick reference manual, Warranty	

*1: Order the SJ-210 printer (No.178-421A, optional accessory) separately.

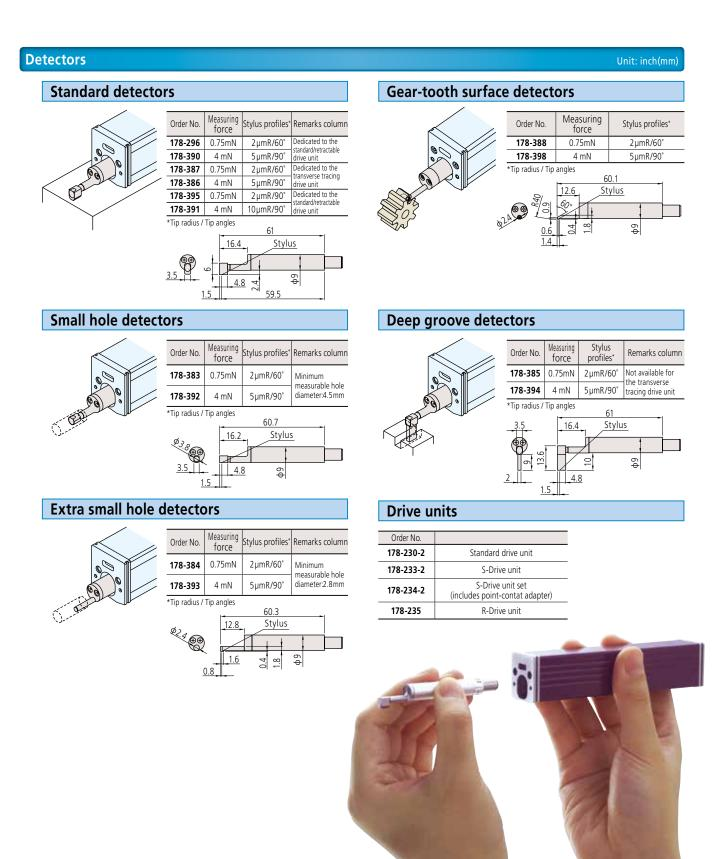
See page 10 for details about the SJ-210 printer.

*2: Standard deviation only can be selected in ANSI. 16% rule cannot be selected in VDA.
*3: Auto-sleep function is invalid when AC adaptor is used.
*4: For connecting the calculation display unit and drive unit.

Dimension Display Unit and Drive Unit

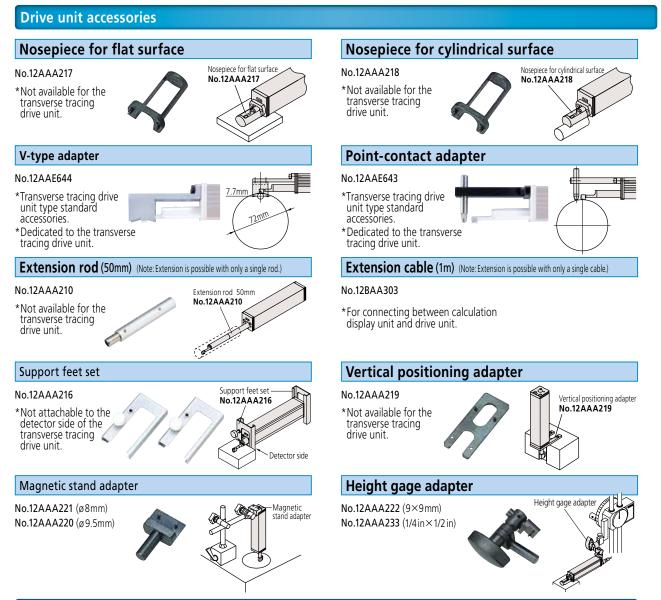


Dimensions Detectors and Drive units



8

Optional Accessories For Drive Unit



Setting attachments

* Not available for the transverse tracing drive unit

Enhances measurement efficiency by facilitating the measurement setup of multiple workpieces of the same type and of the hard-to-access sections of a workpiece.

Setting attachment: V type for measuring in the cylinder axis direction

No.178-033

The V-width is adjustable to the cylinder diameter facilitating axial measurement of a wide range of cylinder diameters. • Adjustable range: ø 5 ~ 150mm



Setting attachment: Magnetic slider type

No.178-034 Best suited for

measurement of the flat surface of a workpiece that has partial indentions and steps and that is



hard to set the drive unit. Combination use with the magnet type specimen holder (Option No. 12AAA910) further improves the ease of operation.

Setting attachment: Inside diameter type

No.178-035

Greatly facilitates measurement of internal wall surfaces, for example, a cylinder block. • Applicable diameter:

ø 75 ~ ø 95mm • Accessible depth: 30 ~ 135 mm



Optional Accessories For External Equipment

Printer for SJ-210

Assessed profiles and calculation results and curves can be printed out by connecting the SJ-210-dedicated printer, which is palm sized 3.7 x 4.9 x 2.7" (WxDxH: 93x125x70mm) and can run on an internal battery.

Power supply can be selected. (AC adapter or battery pack)

Printable items: Measurement conditions, calculation results, assessed profile, bearing area curve (BAC), amplitude distribution curve (ADC), and environment settings.

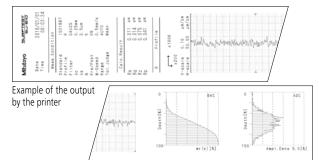


178-421A

- Unit configuration:
- Printer main unit
 Printer connecting cable
 Printing paper 6-pack
 Battery pack 1 piece
 Exclusive use AC adaptor

(with AC power cord) 1 piece





Printer for SJ-210 supplies: Printing paper (5-pack) No. 12AAA876

Digimatic mini processor DP-1VR

By connecting this printer to the Surftest SJ-210's digimatic output, you can print calculation results, perform a variety of statistical analyses, draw a histogram or D chart, and also perform complicated operations for X-R control charts.



 $SJ-210 \rightarrow DP-1VR$ Connecting cable 1m: No. 936937 Digimatic SPC cable 2m: No. 965014 Digimatic SPC cable

Memory card

A memory card for saving 500 measurement conditions, 10,000 measured profiles, 500 display images, text file (measurement conditions, measured profiles, assessed profiles, BAC, ADC)



*Not all memory cards can be recognized. Please use the memory card recommended by Mitutoyo.


No. 12AAL069

Optional Accessories For External Output

Simplified communication program for SURFTEST SJ series

The Surftest SJ-210 has a USB interface, enabling data to be transferred to spreadsheet or other software. We also provide a program that lets you create inspection record tables using a Microsoft Excel* macro.





This program can be downloaded for free from the Mitutoyo website. http://www.mitutoyo.com

Required environment*:

OS: Windows XP-SP3	• 9
Windows Vista	
Windows 7	
Windows 8 (32/64bit)	

Spreadsheet software: Microsoft Excel 2002 Microsoft Excel 2003 Microsoft Excel 2007 Microsoft Excel 2010/13

*Windows OS and Microsoft Excel are products of Microsoft Corporation.

The optional USB cable is also required. • USB cable for SJ-210 series (2m) No. 12AAL068

*Will not work with MS Excel 2016

Footswitch

A footswitch is used to trigger measurement. This tool is very useful in cases where you need to measure the same workpiece multiple times using jigs and other fixtures.



Input Tool: Calculation results input unit

Surftest SJ-210 calculation results can be loaded directly into commercial spreadsheet software via this unit simply by connecting it to the USB connector on a computer or a PS/2 type keyboard connector. (See Catalog No. E4250-264 for details.)



USB keyboard signal conversion model IT-012U No. 264-012-10 PS/2 keyboard signal conversion model IT-005D No. 264-005



Whatever your challenges are, Mitutoyo supports you from start to finish.

Mitutoyo is not only a manufacturer of top-quality measuring products but one that also offers qualified support for the lifetime of the equipment, backed by comprehensive services that ensure your staff can make the very best use of the investment.

Apart from the basics of calibration and repair, Mitutoyo offers product and metrology training, as well as IT support for the sophisticated software used in modern measuring technology. We can also design, build, test and deliver measuring solutions and even, if deemed cost-effective, take your critical measurement challenges in-house on a sub-contract basis.



Find additional product literature and our product catalog

www.mitutoyo.com

Note: All information regarding our products, and in particular the illustrations, drawings, dimensional and performance data contained in this printed matter as well as other technical data are to be regarded as approximate average values. We therefore reserve the right to make changes to the corresponding designs. The stated standards, similar technical regulations, descriptions and illustrations of the products were valid at the time of printing. In addition, the latest applicable version of our General Trading Conditions will apply. Only quotations submitted by ourselves may be regarded as definitive. Specifications are subject to change without notice.

Mitutoyo products are subject to US Export Administration Regulations (EAR). Re-export or relocation of our products may require prior approval by an appropriate governing authority.

Trademarks and Registrations

Designations used by companies to distinguish their products are often claimed as trademarks. In all instances where Mitutoyo America Corporation is aware of a claim, the product names appear in initial capital or all capital letters. The appropriate companies should be contacted for more complete trademark and registration information.

Mitutoyo

Mitutoyo America Corporation

www.mitutoyo.com One Number to Serve You Better 1-888-MITUTOYO (1-888-648-8869)

M³ Solution Centers:

Aurora, Illinois (Headquarters) Boston, Massachusetts Huntersville, North Carolina Mason, Ohio Plymouth, Michigan City of Industry, California Birmingham, Alabama Renton, Washington Houston, Texas