

# Advanced Test Equipment Corp. www.atecorp.com 800-404-ATEC (2832)



# Aerodynamic Particle Sizer®

**Model 3321** 



## High-resolution aerodynamic sizing plus light-scattering intensity

The Aerodynamic Particle Sizer® (APSTM) 3321 spectrometer provides high resolution, real-time aerodynamic measurements of particles from 0.5 to 20  $\mu m$ . This unique particle sizer also measures light-scattering intensity in the equivalent optical size range of 0.37 to 20  $\mu m$ . By providing paired data for each particle, the APSTM spectrometer opens up exciting new possibilities for those interested in studying the makeup of an aerosol.

The APS<sup>TM</sup> spectrometer uses a patented\*, doublecrest optical system for unmatched sizing accuracy. It also includes a redesigned nozzle configuration and improved signal processing. The result is greater small-particle sizing efficiency, improved accuracy of mass-weighted distributions, and virtual elimination of false background counts.

\*US Patent # 5,561,515.

#### **Features and Benefits**

- Double-crest optics produce high-quality measurements
- Measures aerodynamic particle size from 0.5 to 20 µm
- Measures light-scattering intensity from 0.37 to 20 µm
- Real-time aerodynamic sizing
- No need to wait for cascade impactor measurements
- High size resolution 52 size channels
- Independent of optical properties of the particles and fluid

#### **Applications**

- Inhalation toxicology
- Drug delivery studies
- Atmospheric studies
- Ambient air monitoring
- Indoor air quality monitoring
- Filter and air cleaner testing
- Biohazard detection
- Test aerosols characterization
- Usable for particle instrument calibration
- Spray technology
- Performance evaluations of aerodynamic devices
- Powder sizing
- Basic research



# Why is Aerodynamic Diameter Important?

Aerodynamic diameter is defined as the physical diameter of a unit density sphere that settles through the air with a velocity equal to that of the particle in question. It is the most significant aerosol size parameter because it determines the particle's behavior while airborne. Particles exhibiting the same airborne behavior have the same aerodynamic diameter, regardless of their physical size, shape, density, or composition.

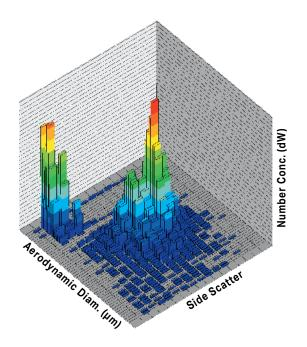
Knowledge of a particle's aerodynamic diameter allows you to determine:

- If and where the particle will be deposited in the human respiratory tract
- How long the particle will remain airborne in the atmosphereor in an aerosol
- Whether the particle will penetrate a filter, cyclone, or other particle-removing device
- Whether the particle will enter a particlesampling system
- Whether the particle will penetrate a pipe, tube, duct, or channel

#### Why is the Model 3321 Superior?

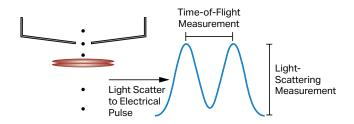
Traditionally, TSI® has designed its time-of-flight spectrometers to provide the truest high-resolution measurements of aerodynamic size. With the introduction of the model 3320 in 1997, TSI produced the first aerosol spectrometer capable of detecting coincidence. The model 3321 builds upon this accomplishment with a redesigned nozzle configuration and improved signal processing. These enhancements provide greater small-particle sizing efficiency, improved accuracy of massweighted distributions, and virtual elimination of false background counts. Coincidence affects all single-particle counting instruments. It occurs when more than one particle is present in an instrument's measuring volume. This can distort sizing information and lead to underreporting of particle concentration.

The APS™ 3321 uses a patented optical system with two partially overlapping laser beams to detect coincidence. As a particle passes through these overlapping beams, it generates one signal with two crests. The time between the crests provides aerodynamic particle size information. If more than one particle is in the viewing volume, more than two crests appear, and the APS™ spectrometer logs this separately as a coincidence event. While it does not eliminate the occurrence of coincidence, the instrument does effectively limit the effect of coincidence on particle size distributions.



#### Why Include Light-Scattering Intensity?

Converting light-scattering intensity to geometric size often produces inaccuracies when sizing particles of different shapes and refraction indices. The APS™ spectrometer measures relative light-scattering intensity, but rather than use it to determine particle size, the APS™ spectrometer logs this measurement as a separate parameter. Light-scattering measurements can be made alone, in addition to aerodynamic diameter, or correlated to aerodynamic diameter on a particle-by-particle basis. Thus, researchers are able to gain additional insights into aerosol composition.



# Accessories and Software

#### Accessories



Dust Aerosol Generator 3410 disperses dry dust and powders for applications that need continuous and stable dosing with high accuracy.



APS™ spectrometer configured with optional Aerosol Diluter 3302A for conditioning high-concentration aerosols.

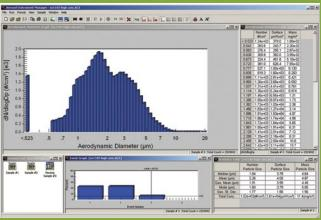


APS™ spectrometer with optional Impactor Inlet 3306 for MDI/DPI aerosol analysis.

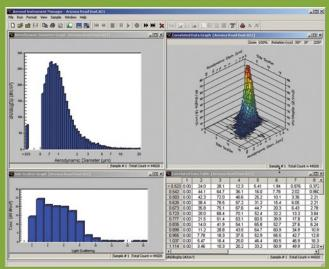
#### Software

For setup and initial sampling, you can operate the APS™ 3321 without a computer using the front panel control knob and built-in display. However, to save, interpret, or print data, you must use a computer or some other data collection system. The model 3321 includes the Aerosol Instrument Manager® software, designed for use with Windows® operating systems. The Aerosol Instrument Manager software controls instrument operation, plus

it provides impressive file management capabilities and numerous choices for data display. Graphs and tables make it easy to view channel data as well as raw data, giving you the highest resolution possible. You can view all data types—time-of-flight, light-scattering, or correlated data—with the Aerosol Instrument Manager software. An export function allows easy transport of data files to spreadsheet or other applications for customized data handling.



Three graphs showing aerodynamic diameter, side scatter, and correlated data



Aerodynamic diameter and events displayed simultaneously

#### **Specifications**

# Aerodynamic Particle Sizer° Model 3321

#### **Measurement Technique**

Time-of-flight of individual particles measured in an accelerating flow field with a single, high-speed timing processor; coincidence detection achieved using a patented, double-crest optical system, particle size binning based on internally stored calibration curve

#### Particle Size Range

0.5 to 20 µm aerodynamic sizing, 0.37 to 20 µm optical detection (PSL equivalent)

### Aerodynamic Size Resolution

0.02 μm at 1.0 μm, 0.03 μm at 10 μm

#### **Display Resolution**

Particle Size

32 channels per decade of particle size (logarithmic), 52 channels total; 1,024 bins of raw time-of-flight data (4 nsec per bin) in

# uncorrelated mode

16 channels of light-scattering intensity (displayed);

64 channels of raw light-scattering data

**Light Scattering (log-compressed)** 

#### Particle Type

Airborne solids and nonvolatile liquids

#### **Maximum Recommended Particle Concentration**

1,000 particles/cm3 at 0.5 µm with <5% coincidence; 1,000 particles/cm3 at 10.0 µm with <10% coincidence, usable data up to 10,000 particles/cm<sup>3</sup>

#### Minimum Particle Concentration

0.001 particle/cm3

#### **Concentration Accuracy**

±10% of reading plus variation from counting statistics

#### Maximum Processing Rate for Aerodynamic Sizing

>200,000 particles/sec

#### Sampling Time\*\*

Programmable and repeatable from 1 sec to 18 hr per sample; sampling schedules selected by user

# Flow Rates\*

Aerosol Sample 1.0 L/min ±0.1 Sheath Air 4.0 L/min ±0.1 5.0 L/min ±0.2 Total

Specifications are subject to change without notice. TSI, the TSI logo, Aerodynamic Particle Sizer, and Aerosol Instrument Manager are registered trademarks of TSI Incorporated in the United States and may be protected under other country's trademark registrations. APS is a trademark of TSI Incorporated. Windows is a registered trademark of Microsoft Corporation. Pentium is a registered trademark of Intel Corporation



TSI Incorporated - Visit our website www.tsl.com for more information.

India

China

Singapore

Tel: +1 800 874 2811 USA UK Tel: +44 149 4 459200 Tel: +33 1 41 19 21 99 France Tel: +49 241 523030

Tet: +91 80 67877200 Tet: +86 10 8219 7688 Tel: +65 6595 6388

#### **Atmospheric Pressure Correction**

Automatic correction between 400 and 1,030 mbar (full correction between 700 and 1,030 mbar)

#### **Laser Source**

30-mW, 655-nm laser diode

#### **Detector**

Avalanche photodetector (APD)

#### **Front-panel Display**

320 x 240 pixels

#### **Operating Temperature**

10 to 40°C (50 to 104°F)

#### Operating Humidity

10 to 90% R.H., non-condensing

#### Power

100 to 240 VAC, 50/60 Hz, 100 W, single phase or 24 VDC

#### **Computer Requirements**

Pentium® 4 processor with 2-GHz speed or better, at least 512 MB RAM

#### **Operating System**

Windows® 7 operating system or better

#### Communications

DSUB 9-pin RS-232

#### Outputs

Digital I/O 15-pin port (3 inputs, 3 outputs) for

external device control and two analog

inputs (0 to 10 V)

Configurable Analog BNC (0 to 10 V)

Analog Pulse BNC Digital Time-of-flight **BNC** 

#### **Dimensions**

Aerosol Inlet 3/4 in. (O.D.)

Sensor (HWD) 18 cm x 30 cm x 38 cm (7 in. x 12 in. x 15 in.)

Weight 10 kg (22 lb.)

#### To Order

## Aerodynamic Particle Sizer® Spectrometer

Specify Description

APS™ sensor with Aerosol Instrument 3321

Manager® software

#### **Optional Accessories**

Specify Description 3302A Aerosol Diluter 3306 Impactor Inlet

3410 **Dust Aerosol Generator** 390069 Data Merge Software Module

P/N 1930087 Rev J ©2022 TSI Incorporated Printed in U.S.A.

<sup>\*</sup>Flow accuracy affects size and concentration measurements. Flow specifications are the minimum expected performance of a properly calibrated instrument at standard temperature and pre

<sup>\*\*</sup>Short sampling times are limited by processing overhead, communication delays, and aerosol transport delays. Longer sampling times are recommended for best results